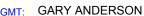


## MONTHLY MEMBERSHIP PROGRESS REPORT

District 11 C1

Results as of: 2/28/2014

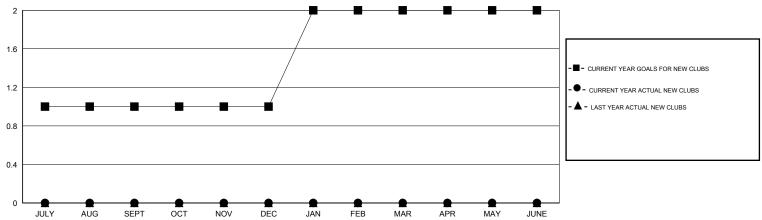


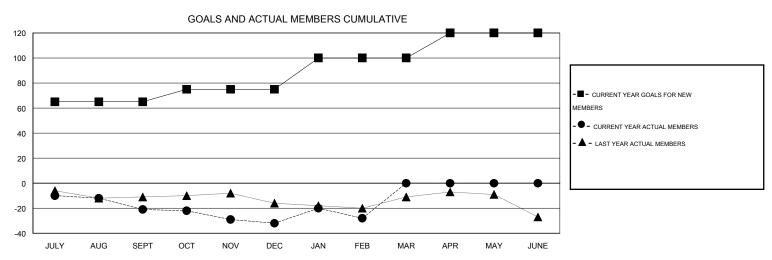
## LOCATION MICHIGAN

 $\mathsf{GMT}\;\mathsf{CA}\;1$ 

		Clubs					Members		
	RESU	LTS FOR 2013-2014			RESULTS FOR 2013-2014				
QUARTER	NEW CLUB GOAL	ACTUAL NEW CLUBS	ACTUAL DROPPED CLUBS	ACTUAL NET GAIN/ LOSS	QUARTER	NEW MEMBER GOAL	ACTUAL TOTAL MEMBERS ADDED	ACTUAL DROPPED MEMBERS	ACTUAL NET GAIN/ LOSS
JULY/AUG/SEPT	1	0	1	-1	JULY/AUG/SEPT	65	17	38	-21
OCT/NOV/DEC	0	0	1	-1	OCT/NOV/DEC	10	28	39	-11
JAN/FEB/MAR	1	0	0	0	JAN/FEB/MAR	25	19	15	4
APR/MAY/JUNE	0	0	0	0	APR/MAY/JUNE	20	0	0	0

## GOALS AND ACTUAL NEW CLUBS CUMULATIVE





DROPPED CLUBS: 2  DROPPED MEMBERS		19 CLUBS OF 42 ADDED 1 OR MORE NEW MEMBERS	GENDER DISTRIBU MALE FEMALE	TION 789 (71.47%) 315 (28.53%)	
DECEASED CLUB CANCELLED	10 11	CLICK HERE FOR HEALTH ASSESSMENT DATA	FAMILY UNIT MEMBERS HEAD OF HOUSEHOLD	214 104	
OTHER TOTAL	92		NON-HEAD OF HOUSEHOL	110	